

High-Performance Height Gage QM-Height Series



High-Performance Height Gage QM-Height Series

- Best-in-class accuracy ±(2.4+2.1L/600) μm
- Built-in pneumatic flotation system enables smooth movement over a surface plate. Models without the air suspension feature are also available.
- Simple-to-use control panel enables most measurements to be made with a single keystroke.
- Battery life of 1200 hours in continuous use with four AA batteries, an improvement from **300 hours.** (Four commercially available nickel hydride batteries can also be used.)
- Install the optional U-WAVE-T measurement data communication system to output measurement data directly to Excel or SPC software on your PC. The USB communication driver can be downloaded from the Mitutoyo website. (Communication software is separately required.) https://www.mitutoyo.co.jp/eng/contact/products/usb/index.html



GO/±NG judgment by LED and display symbols

 LEDs indicate tolerance judgment status – green for GO, red for +NG, and orange for -NG. Status is also indicated by corresponding symbols appearing on the display.











Intuitive buttons and layout

- The symbols are for frequently used keys.
- Cross-keys provide better operability.





Inside/outside diameters, maximum/minimum heights and displacement can be measured using a standard probe

 Besides height measurement, Mitutoyo's proprietary mechanism and firmware enables scanning measurement of inside/outside diameters, maximum/minimum heights, and height differences.









"d2" is a generic term given to Digimatic output that supports up to eight input/output digits.



QM-Height measures height, height difference (step), inside/outside widths, inside/outside diameters, circle pitch, free-form surface maximum/minimum heights and height difference by scanning measurement*.

Two subdisplay modes display the value from the previous measurements or the value from the zero/origin point. Origin points can also be set from hole centers.

*Scanning measurement stroke is approx. 1 mm above and below from the start point of measurement.

ABSOLUTE encoder maintains the origin

 The electromagnetic induction type ABSOLUTE encoder maintains the origin. There is no need to set the origin after turning on the power.





New d2 Digimatic and USB outputs

Digimatic and USB ports are provided as standard. Using the **U-WAVE-T** measurement data wireless communication system enables instant transmission of measurement data to a PC via wireless communication which reduces manual input errors and improves data reliability and operational efficiency.





To install **U-WAVE-T**, separately purchase the optional mounting plate (02AZE990).



Power supply

- Four alkaline AA/LR6 batteries (standard accessories)
- Also operates on four NiMH AA rechargeable batteries
- AC adapter (packages available with or without AC adapter)
- 1200 hours of battery life in continuous use



Probe elevation wheel

 Used for measurement, allowing fine or coarse adjustment of probe height.



Air-suspension feature

 Pressing a button on the grip activates the internal air pump. The base rises on a cushion of air and is able to be moved smoothly over the surface plate.

Note: Measurements should not be made while this function is in use as it will cause measurement error.








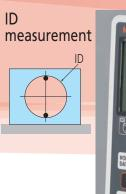


Measurement examples

Height measurement









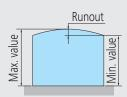








Runout measurement



After scanning the surface, the runout will be shown in the display as (Max. value - Min. value)

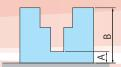








Height difference measurement (1)




Height A and height B from the surface plate will be displayed.



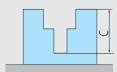




Height B



Height difference measurement (2)



After measuring heights A and B, the height difference C between them can be shown in the lower row of the display.









Centralized Data Management

Misinput due to manual input can be eliminated and dramatically improve operational efficiency.

600 mm stroke type

Without air-suspension: **518-242**, **518-243** With air-suspension: **518-246**, **518-247**


Digimatic

output

The USB communication driver can be downloaded from the Mitutoyo website.
 https://www.mitutoyo.co.jp/eng/
 USB output

ially available USB micro-

Note: Use a commercially available USB microcable (for communication use only).







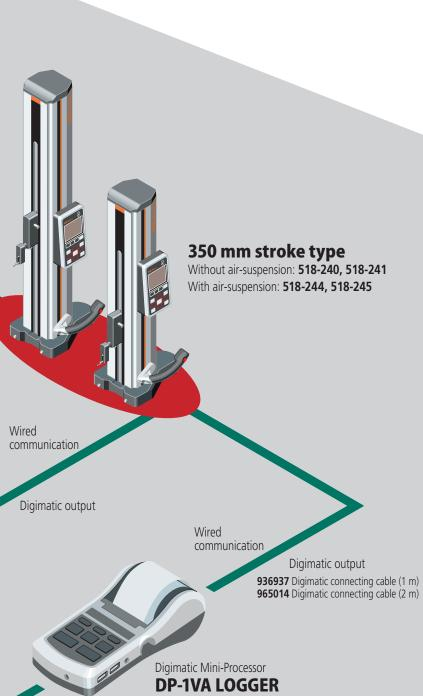
Measurement Data Network System

PasurLink®

MeasurLink® is an IoT platform for quality management that realizes "Visualization of Quality" by enabling real-time data collection from the networked Digimatic gages and global control and analysis.

06AFZ050 USB cable (A-microB)

MeasurLink® is a registered trademark of Mitutoyo Corporation in Japan and Mitutoyo America Corporation in the United States.



264-505A

measurement data.

Data logger function gives ability to store up to 1000 records of

02AZE990 **U-WAVE** mounting plate Measurement data collection software for Excel USB-IT PAK V2.1 Measurement data network system MeasurLink

U-WAVE-R receiver

Measurement data wireless communication system

Contact points for a wide range of measurements (Refer to page 8.)

	No.	Order No.	Item description
		Depth probe	
	(1)	12AAC072	Depth probe
		Interchangeable	contact points for ø5 stepped probe
	(2)	957261	ø2 mm ball (coaxial type)
	(3)	957262	ø3 mm ball (coaxial type)
	(4)	957263	ø4 mm ball (coaxial type)
	(5)	957264	ø14 mm disk
	(6)	957265	ø20 mm disk
	(7)	12AAA788	ø4 mm ball (eccentric type)
ı.	(8)	12AAA789	ø6 mm ball (eccentric type)
		Special holder	
	(9)	12AAA792	Holder for dial indicator
ı.	(10)	12AAA793	Holder (Long)
		AC Adapter	
		06AFZ950JA	AD620JA for Japan/U.S.
		06AFZ950D	AD620D for the EU
		06AFZ950E	AD620E for the UK
		06AFZ950K	AD620K for Korea
ı,		06AEG180DC	AD620DC for China
۱		Others	
		05HZA143	9x9 mm adapter (clamp underneath is required)
		05GZA033	Clamp (for 9x9 mm adapter)
		05HZA144	6.35x12.7 mm adapter (clamp underneath is required)
		901385	Clamp (for 6.35x12.7 mm adapter)
		05HZA173	Scriber*

Note: A gage block may be required for the zero-setting depending on the

Optional parts that enable centralized data management Order No. Item name

Digimatic connecting cable (1 m)

Digimatic connecting cable (2 m)

USB Input Tool Direct USB-ITN-D

U-WAVE-T (Transmission unit) (IP67 type)

U-WAVE-T (Transmission unit) (Buzzer type)

U-WAVE-T dedicated cable (For foot switch)

U-WAVE-T dedicated cable (Standard use)

DP-1VA LOGGER

USB cable (A-microB)

Small printer equipped with Data Logger

Measurement Data Input Unit

264-505A

936937

965014

06AFZ050

06AFM380D

02AZD730G

02AZD880G

02AZD790D

02AZE140D

02AZD810D

probe or contact point to be used		
Used for measurements, cannot be u	sed for scribing	g.

Contact points for a wide range of measurements

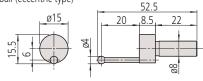
1) **12AAC072** Depth probe

(94.6) 90 47

147

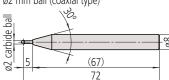


7) **12AAA788** ø4 mm ball (eccentric type)




2) 957261

ø2 mm ball (coaxial type)

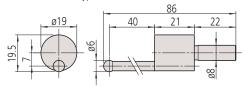


5) **957264** ø14 mm disk




8) **12AAA789**

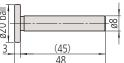
ø6 mm ball (eccentric type)

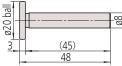


3) **957262** ø3 mm ball (coaxial type)



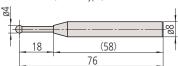
6) **957265** ø20 mm disk



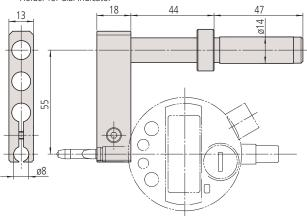


4) **957263**

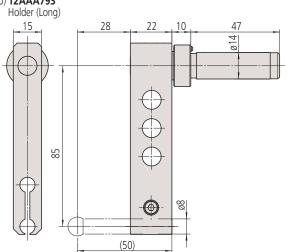
ø4 mm ball (coaxial type)



9) **12AAA792** Holder for dial indicator



10) **12AAA793**



64PKA130B

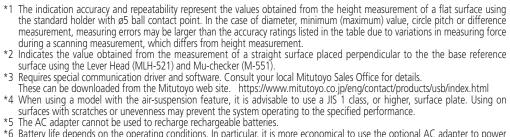
518-247

(24 in / 600 mm)

12 µm

30 kg

Specifications 64PKA094B 64PKA095B 64PKA129B Inch/Metric Main unit 518-243 518-245 518-241 Measuring range (Stroke) (14 in / 350 mm) (24 in / 600 mm) (14 in / 350 mm) 0.001/0.005 mm 0.00005/0.0001/0.0002 in Resolution Inch/Metric Accuracy at 20 °C Measurement*1 Repeatability*1 $\pm (2.4 + 2.1 \text{L/600}) \, \mu\text{m}$ $2\sigma \le 1.8 \,\mu\text{m}$ Perpendicularity*2 (20 °C) 7 µm 12 µm 7 µm Guiding method Roller bearing Drive method Manual (wheel) Measurement principle Electromagnetic induction absolute encoder 1.5±0.5 N Measuring force Data output ports Digimatic / Digimatic 2 / USB*3 Not included Included (for positioning only)*4 Air-suspension feature Alkaline AA /LR6 batteries × 4 (standard accessories) / AC adapter (optional accessory)*5 / Power supply Supports NiMH (HR6) rechargeable batteries × 4 Approx. 1200 hours (without using the air-suspension feature) Battery life guidelines*6 Approx. 90 hours (when using the air-suspension feature) Mass 25 kg 26 kg Stroke 350 mm type: 280(W) x 273(D) x 784(H) mm Stroke 600 mm type: 280(W) x 273(D) x 1016(H) mm Size (mm) Operating temperature range 0 to 40 °C (10 to 30 °C) (recommended) Operating humidity range 20 to 80 % RH (non-condensing) Storage temperature range -10 °C to 50 °C Storage humidity range 5 to 90 % RH (non-condensing)



Battery life depends on the operating conditions. In particular, it is more economical to use the optional AC adapter to power the instrument if the application requires prolonged use of the air-suspension feature.

64PKA129B

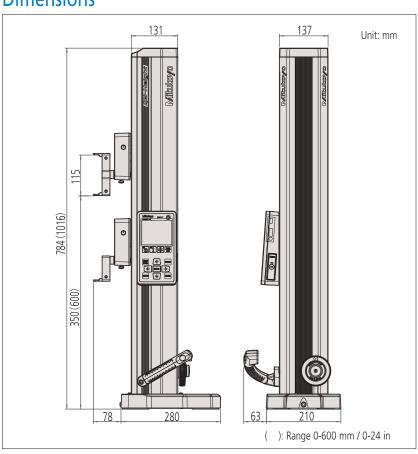
64PKA130B 518-247

Standard accessories

518-245

Order No.	Item
12AAA715	Probe diameter calibration block
05HZA148	ø5 mm stepped probe
_	Alkaline batteries x 4 (AA/LR6)

Dimensions





Whatever your challenges are, Mitutoyo supports you from start to finish.

Mitutoyo is not only a manufacturer of top-quality measuring products but one that also offers qualified support for the lifetime of the equipment, backed by comprehensive services that ensure your staff can make the very best use of the investment.

Apart from the basics of calibration and repair, Mitutoyo offers product and metrology training, as well as IT support for the sophisticated software used in modern measuring technology. We can also design, build, test and deliver measuring solutions and even, if deemed cost-effective, take your critical measurement challenges in-house on a sub-contract basis.



Find additional product literature and our product catalog

www.mitutoyo.com

Note: All information regarding our products, and in particular the illustrations, drawings, dimensional and performance data contained in this printed matter as well as other technical data are to be regarded as approximate average values. We therefore reserve the right to make changes to the corresponding designs. The stated standards, similar technical regulations, descriptions and illustrations of the products were valid at the time of printing. In addition, the latest applicable version of our General Trading Conditions will apply. Only quotations submitted by ourselves may be regarded as definitive. Specifications are subject to change without notice. are subject to change without notice

Mitutoyo products are subject to US Export Administration Regulations (EAR). Re-export or relocation of our products may require prior approval by an appropriate governing authority.

Trademarks and Registrations

Designations used by companies to distinguish their products are often claimed as trademarks. In all instances where Mitutoyo America Corporation is aware of a claim, the product names appear in initial capital or all capital letters. The appropriate companies should be contacted for more complete trademark and registration information.



Mitutoyo America Corporation

www.mitutovo.com One Number to Serve You Better 1-888-MITUTOYO (1-888-648-8869)

M³ Solution Centers:

Aurora, Illinois (Headquarters) Boston, Massachusetts Charlotte, North Carolina Cincinnati, Ohio Detroit, Michigan Los Angeles, California Birmingham, Alabama Seattle, Washington Houston, Texas